

Value of generic medicines





Medicines for Europe Vision 2020 Our 5 pillars

Europe Medicines



PATIENTS



QUALITY



VALUE



SUSTAINABILITY

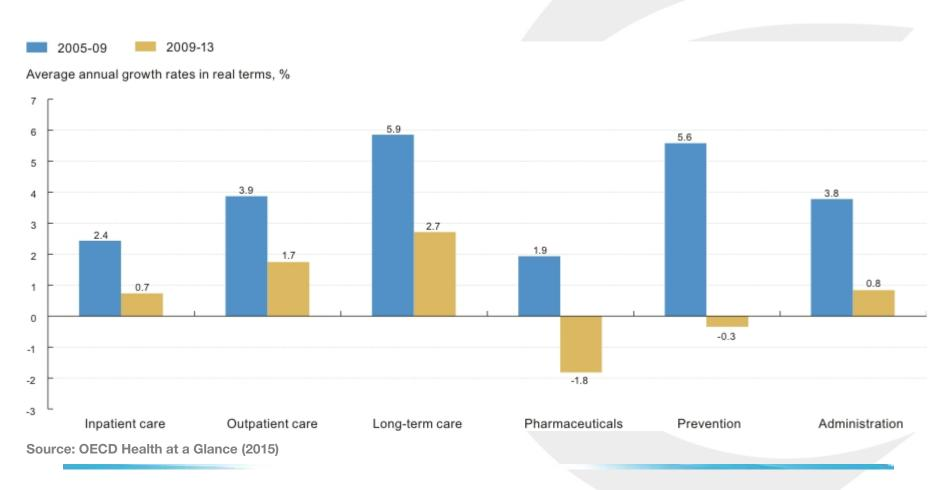


PARTNERSHIP



Pressure on EU budgets Reduction of healthcare spending

Growth rates of health spending for selected functions per capita, OECD average, 2005-2013

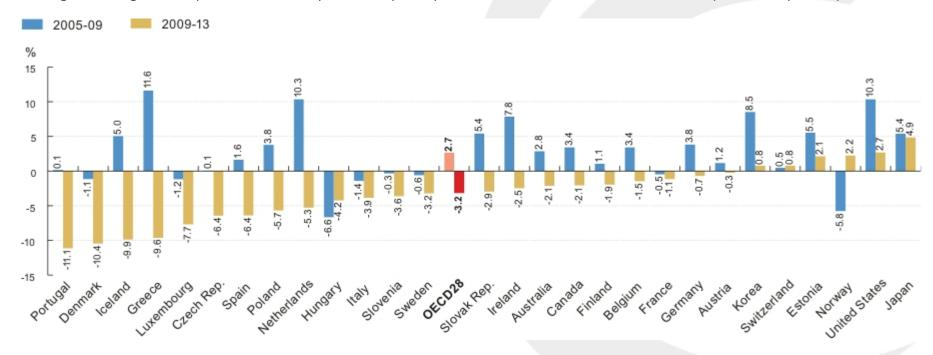




Reduction of healthcare spending Focus on pharmaceuticals



Average annual growth in pharmaceutical expenditure¹ per capita, in real terms, 2005-09 and 2009-13 (or nearest periods)



¹ Includes medical non-durables.

Source: OECD Health at a Glance (2015)



An ageing population: Major EU social and economic challenge



Modern lifestyle and an ageing population increase prevalence of chronic disease

129 Million patients

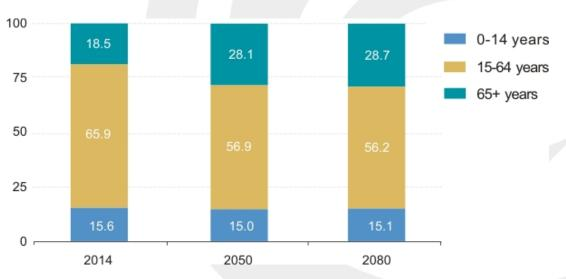


+50%
Population
over 65 years

191 Million patients



Population Structure by Major Age Groups EU28, 2014-2080 (percentage of total population)



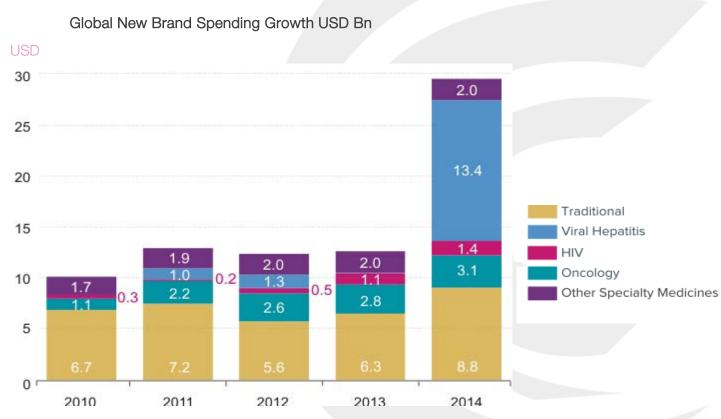
Source: Eurostat Population Statistics



A surge in innovation: Major EU social and economic challenge

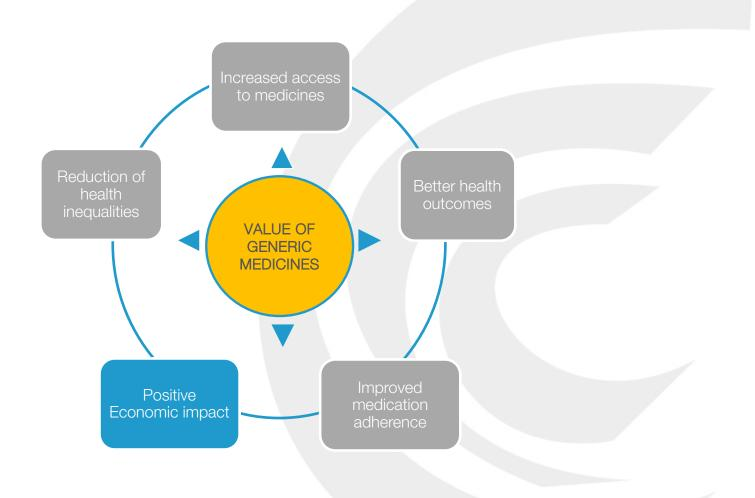
Global spending on new brand medicines has more than doubled in 2014 and is 2.6% of global pharmaceutical spending





Source: IMS Health, R&D Focus, May 2015; MIDAS, Q4 2014, constant USD







Generic Medicines A Cornerstone of Healthcare Sustainability

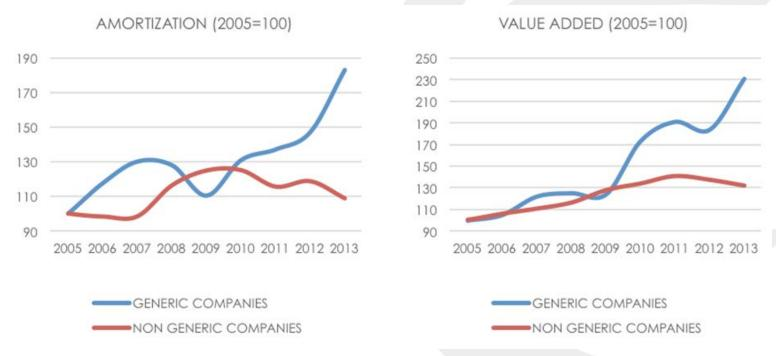




Contribution to overall economy

Generic medicines industry Activation of investments, employment and value added



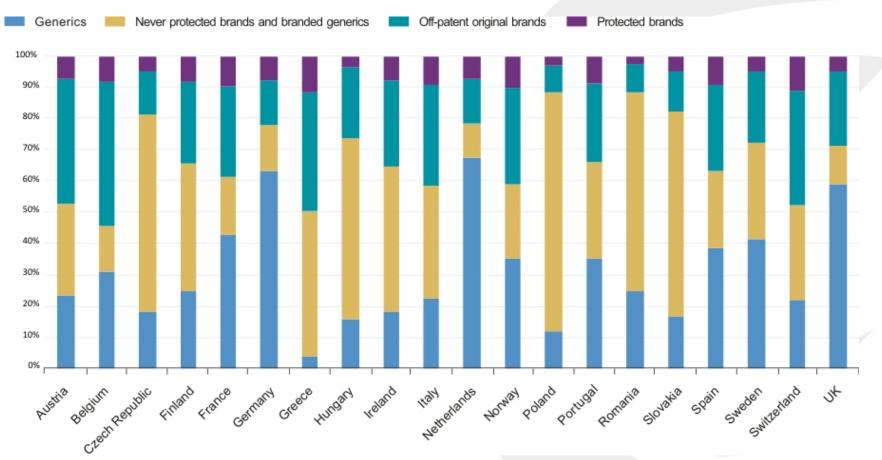


Source: Nomisma (2015) - The generic medicines system in Italy: Scenarios for sustainable growth



Still considerable opportunities to increase uptake throughout Europe

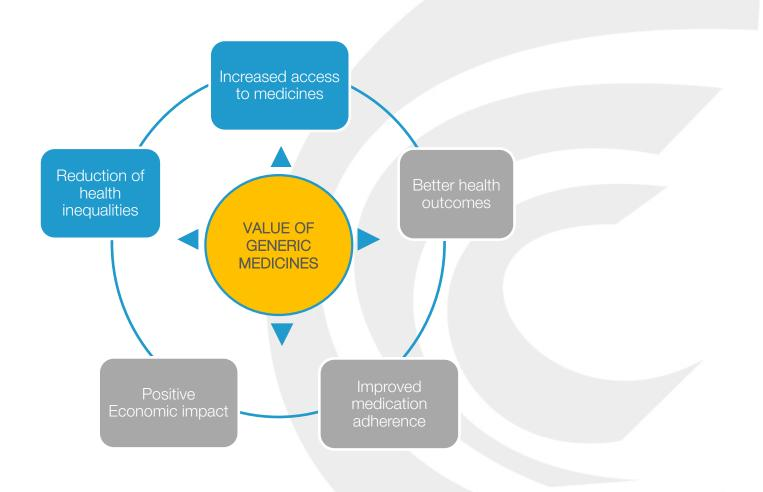
Protected and off-patent marked share (volume) by country, June 2015



Source: IMS Health, MIDAS, Q2 2015, retail and hospital channel

Note: Non-original brands and branded generics include copy products in some countries; Generics include INN branded and company branded



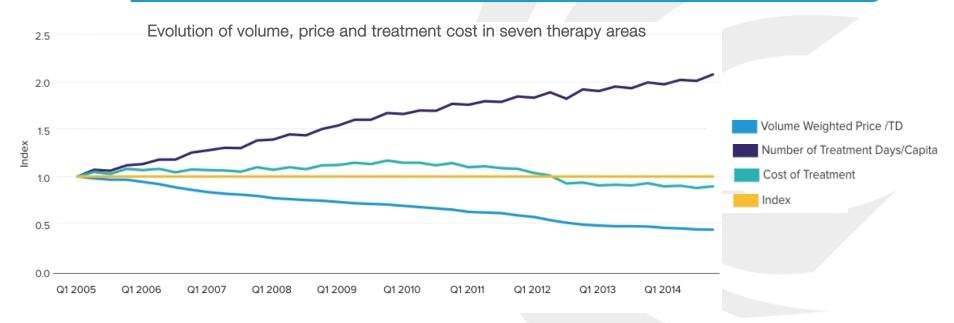




Generic medicines increase patient access



Twice as many patients treated... without an impact on treatment costs



Selected therapy areas: Hypertension, epilepsy, gastro-intestinal disorders, mental health, high cholesterol and diabetes. Source: IMS Institute for Healthcare Informatics. The Role of Generic Medicines in Sustaining Healthcare Systems. June 2015.



Benefits accrue in different ways across countries

Increased access to medicines delivers long-term benefits to society and to healthcare providers

	Time period 2005 to 2014			
Decline in overall treatment cost	Country	Price (€/TD)	Volume (TD/cap)	Treatment Cost
	Germany	-62%	153%	-7%
	UK	-64%	143%	-13%
	France	-51%	40%	-31%
	Italy	-53%	121%	-9%
	Ireland	-59%	148%	-9%
	Sweden	-69%	108%	-40%
Stabilisation of overall treatment cost	Spain	-50%	109%	0%
	Czech	-53%	132%	2%
	Austria	-49%	133%	14%
Increased access in under- served groups	Slovenia	-69%	152%	-30%
	Poland	-51%	192%	33%
	Slovakia	-63%	207%	9%

Source: IMS Health, MIDAS, Q4 2014; OECD Population statistics

Selected therapy areas: angiotensin II antagonists, anti-epileptics, anti-psychotics, anti-ulcerants, cholesterol regulators and oral anti-diabetics.



Generic medicines reduce healthcare inequalities

Cost-efficiency gains

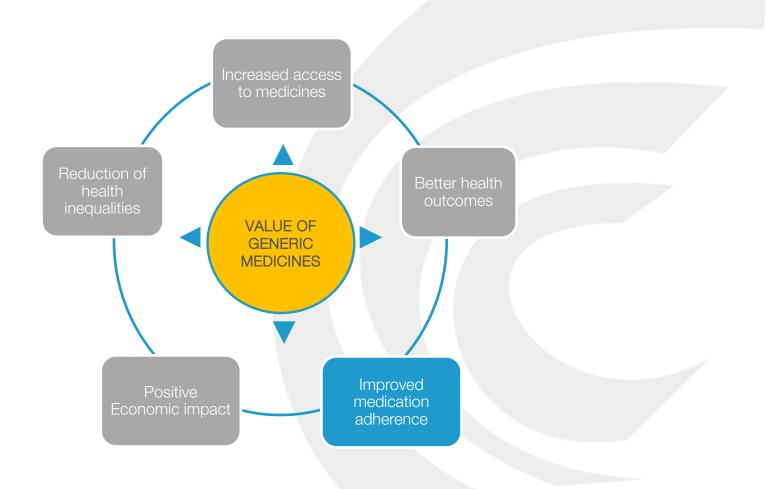




Reduce healthcare expenditure without compromising health outcomes

Improve health outcomes through better patient access without increasing health expenditure



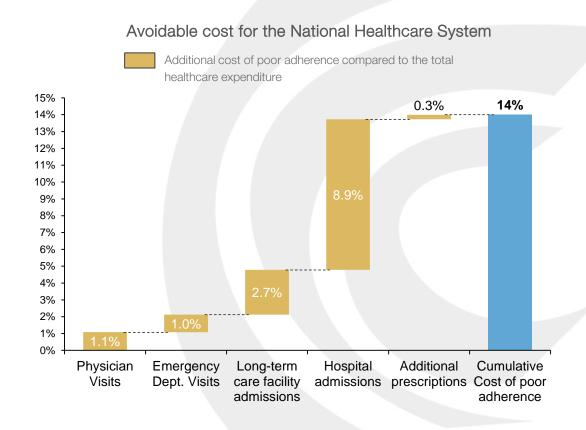




Better adherence will improve health outcomes and lead to a positive economic impact

Lack of adherence is estimated to cost the European governments €125 billion / year





Source: New England Healthcare Institute: A system-wide approach to improving patient medication adherence for chronic disease (2009)

Note: €125bn/year is an A.T. Kearney estimate based on US avoidable cost data



Better adherence will improve health outcomes and lead to a positive economic impact

Appropriate generic medicine policies can improve adherence

Generic medicines positively influence adherence in systems with lower co-payment for generic medicines The pharmacist's role in ensuring patient understanding and comfort with medication through accurate information and dialogue is crucial to maximize adherence when substituting

Adherence is linked to patient co-payment*

Italian patients receiving generic amlodipine, with lower patient co-payment, were more adherent compared to branded amlodipine**

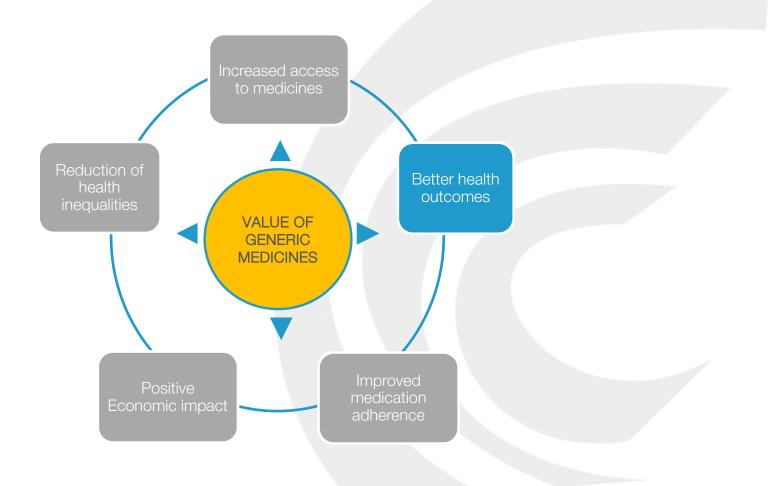
Impact of substitution

Adherence of Dutch patients, which have one designated pharmacy, was not influenced by substituting generic hypertensive medicines for a branded medicine**

*Co-payment exists across Europe, including but not restricted to the following countries: Belgium, Bulgaria, Finland, Hungary, Ireland, Italy (regional), Portugal, Romania, Switzerland. (Source: EGA market review 2015)

**Source: IGES Study, Value of Generic Medicines, 2015



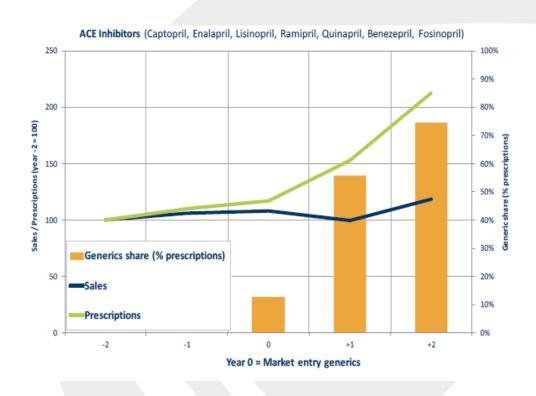




Better health outcomes - Hypertension



- Antihypertensive drugs reduce mortality in hypertensive patients
- 50% decrease in hypertension related mortality in DE (1998-2010)
 - Increased access and treatment rates
 - Better medicinal treatment options
 - Smoking reduction
 - Better hypertension control
 - Guideline implementation



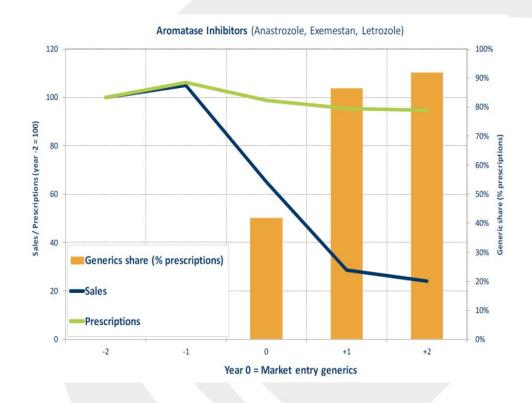
Increased cost-effectiveness



Better health outcomes - Breast cancer



- Adjuvant endocrine therapies: Over 15 years after treatment start, mortality is reduced by 1/3 and recurrence rates by 40%
- Breast cancer related mortality decreased since late 1980s
 - Improved treatment options
 - Increased access
 - Early detection programs



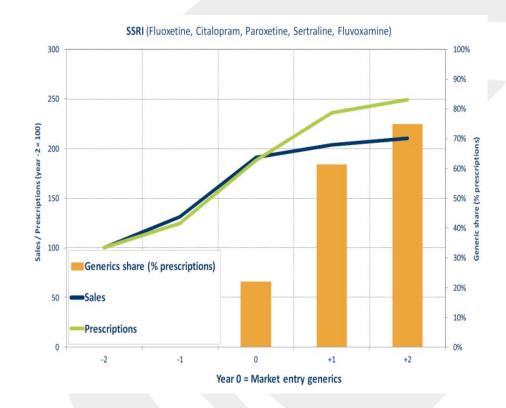
Decreased cost/QALY



Better health outcomes - Depression

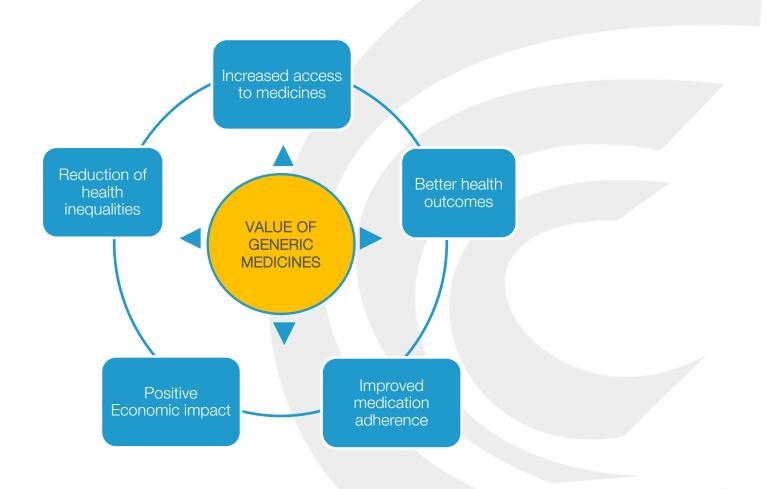


- Anti-depressants: More effective than placebo in treatment of severe depression
- 45% of suicides attributable to depression
- Mortality due to suicide decreased since 1980s
 - Improved treatment options
 - Improved psychotherapy
 - Increased access



Facilitated continued increase of low treatment rates







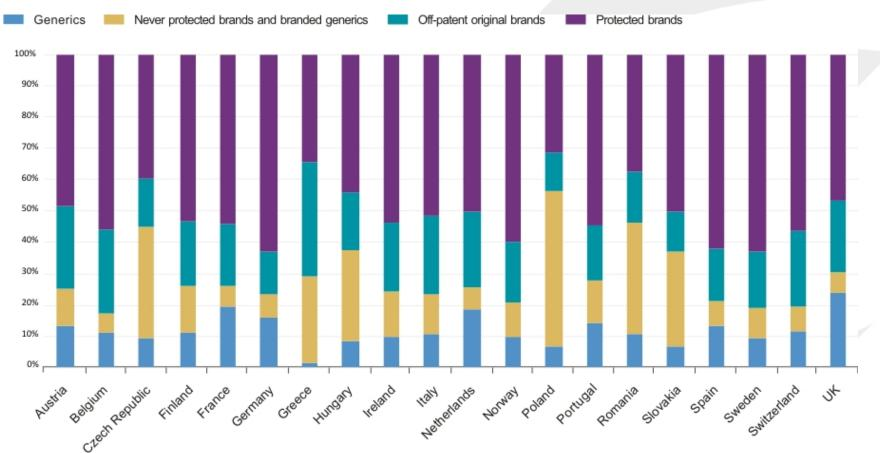


Back-up



Still considerable opportunities to increase uptake throughout Europe

Protected and off-patent marked share (value) by country, June 2015



Source: IMS Health, MIDAS, Q2 2015, retail and hospital channel

Note: Non-original brands and branded generics include copy products in some countries; Generics include INN branded and company branded